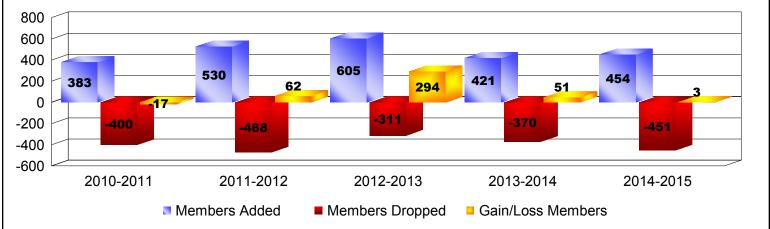
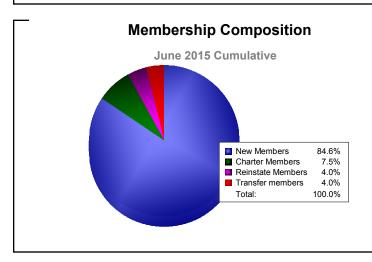
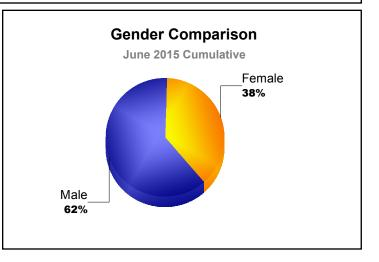
District 300 A1

Year	New Clubs	Dropped Clubs	Gain/ Loss Clubs	New Members	Charter Members	Reinstate Members	Transfer Members	Total Member Added	Total Members Dropped	Gain/ Loss Members
2010-2011	2	-1	1	274	64	29	16	383	-400	-17
2011-2012	3	-1	2	401	99	21	9	530	-468	62
2012-2013	1	-1	0	531	32	29	13	605	-311	294
2013-2014	3	-2	1	301	93	17	10	421	-370	51
2014-2015	1	-1	0	384	34	18	18	454	-451	3
Average	2	-1	1	378	64	23	13	479	-400	79
2 1 -1 -2	-1		3 -1			0	-2		2014-2015	
	2010-20	JT1	2011-2012 New Clubs		2012-2013 Dropped Clubs Ga		2013-2014 2014-2015 ain/Loss Clubs			
					Memb	oers				







MBR0065